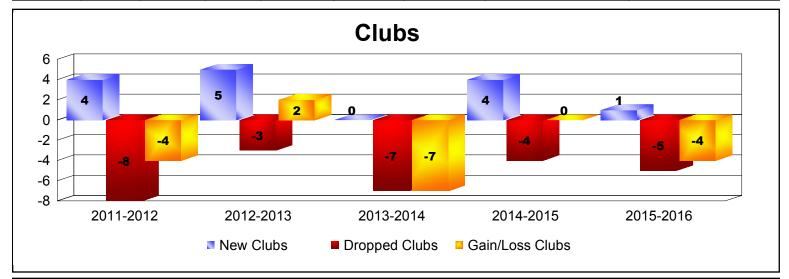
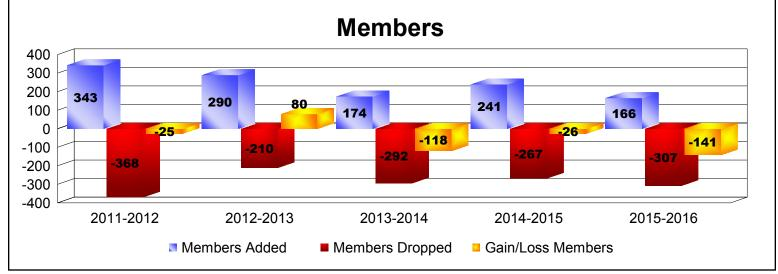
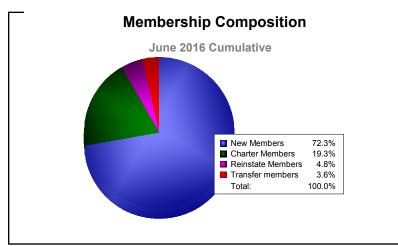
District LA 4

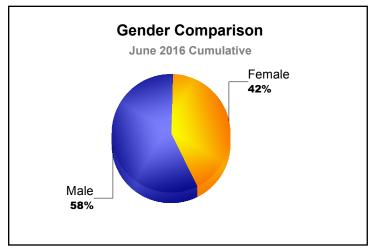
As of June 2016 Cumulative

| Year | New Clubs | Dropped Clubs | Gain/ Loss Clubs | New Members | Charter Members | Reinstate Members | Transfer Members | Total Member Added | Total Members Dropped | Gain/ Loss Members |
|-----------|--------------|------------------|------------------------|----------------|--------------------|----------------------|---------------------|--------------------------|-----------------------------|--------------------------|
| 2011-2012 | 4 | -8 | -4 | 149 | 107 | 82 | 5 | 343 | -368 | -25 |
| 2012-2013 | 5 | -3 | 2 | 115 | 148 | 26 | 1 | 290 | -210 | 80 |
| 2013-2014 | 0 | -7 | -7 | 150 | 21 | 3 | 0 | 174 | -292 | -118 |
| 2014-2015 | 4 | -4 | 0 | 107 | 110 | 22 | 2 | 241 | -267 | -26 |
| 2015-2016 | 1 | -5 | -4 | 120 | 32 | 8 | 6 | 166 | -307 | -141 |
| Average | 3 | -5 | -3 | 128 | 84 | 28 | 3 | 243 | -289 | -46 |









MBR0065 Page 1 of 1 9/15/2016 10:42:03AM